www.fire-rated-door.ucalsa.nl

### A30 Watertight doors



Custom metal solutions

### **A30** Watertight, Weathertight and Spraytight doors.

#### Purpose

The A30 doors are suitable to withstand A30 fire requirements, available in different configurations.

Watertight doors are suitable for installation in watertight compartments with up to 4,5m internal pressure.

MED certified by DNV-GL. Structural certification available upon request.



#### Characteristics

Watertight, Weathertight or Spraytight doors, rated A30. Maximum size according to our certificates is: CO (Clear Opening) = 800 x 1800mm (width x height).

#### Lock System

Individual latches Closure latches centralized in a single lever.

#### **Materials**

Stainless steel Inox EPDM

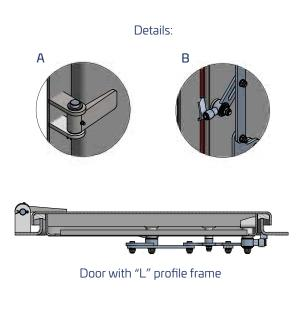
#### Accessories

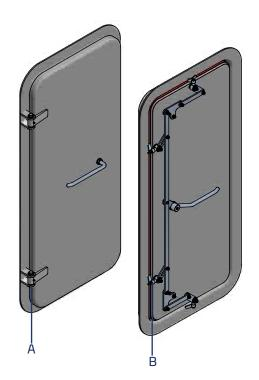
Lock



# **Technical specification**

| 1           | Max. Dimensions          | 800x1800 mm              | -  |
|-------------|--------------------------|--------------------------|--|
| 2           | Coaming material         | Steel                    | Stainless Steel                              |
| З           | Coaming profile          | "L" Bar Profile          | -  |
| 4           | Door leaf material       | Steel                    | Stainless Steel                              |
| 5           | Opening mechanisn        | <b>n</b> Stainless Steel | -  |
|             | material                 |                          |  |
| 6           | material<br>Hinges qty   | 2                        | -  |
| 6<br>7      |                          | 2<br>Rockwool            |  |
| 6<br>7<br>8 | Hinges qty               |                          | -<br>-<br>Sandblasting + primer coating      |
| 7           | Hinges qty<br>Insulation | Rockwool                 | -<br>-<br>Sandblasting + primer coating<br>- |







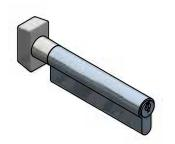
## Accessories






## Accessories

#### Cylinder



Door Hook Sp



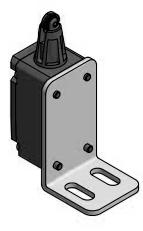
Inner Manual Lockpin


Open/Close Inductive Sensor



Door Hook Sw

Open/Close Contact Sensor





Padlock Bracket



